

# Statistics and Insights

MARCH 2022

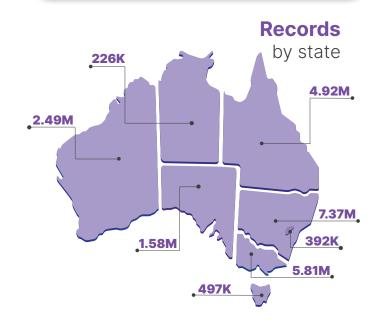
The Australian Digital Health Agency publishes a range of statistics about how My Health Record is being used by healthcare provider organisations and patients.

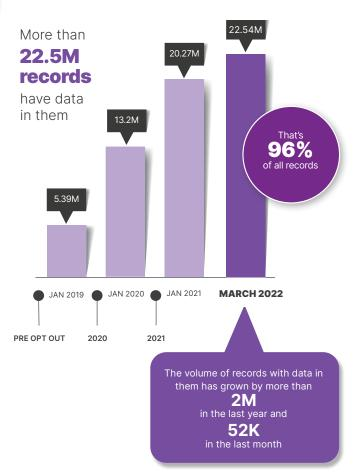
The statistics include information about registrations, document uploads and prescription/dispense documents.



## **Use of My Health Record increased considerably during the pandemic.**

The new COVID-19 dashboard is a convenient way to see COVID-19 related information in one place, including proof of vaccination documents and booster information. Consumers can now see COVID-19 PCR test results as soon as they are uploaded, giving faster access to key health information.





There are almost 608M

documents in the system that have been uploaded by **consumers** or **healthcare providers**.



You can also view or download your proof of vaccination documents. COVID-19 digital certificates have been viewed almost **3 million** times in My Health Record.

#### **CLINICAL DOCUMENTS**

246M

uploaded by a healthcare provider like hospitals, pathologists and radiologists.

#### **MEDICINE DOCUMENTS**

362M

uploaded by healthcare providers like pharmacists and GPs.

#### **CONSUMER DOCUMENTS**

435K

uploaded by people.



**207K** people have registered for a My Health Record who had previously opted out.

### HOW ARE **PEOPLE** USING IT?

Australians trust My Health Record to keep their health information secure and can decide which healthcare providers can view their record.

# This month over 13K

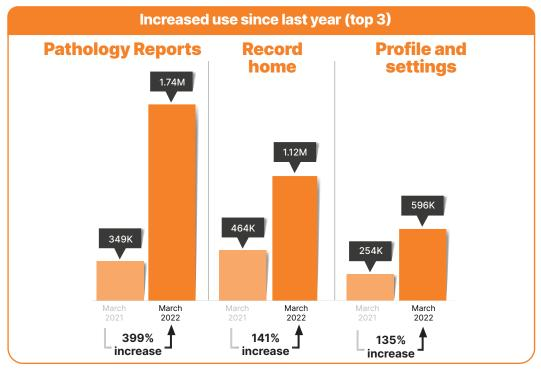
people checked who had accessed their record.

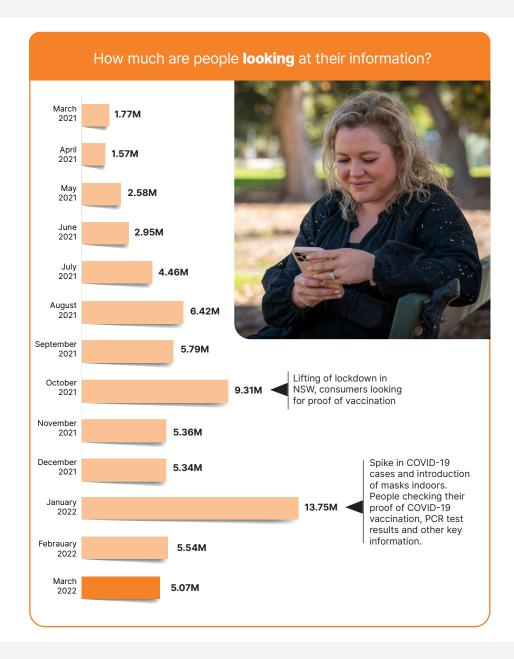


What about **security** and **privacy?** 

Only **47.5K** 

people have placed advanced access controls in their records.





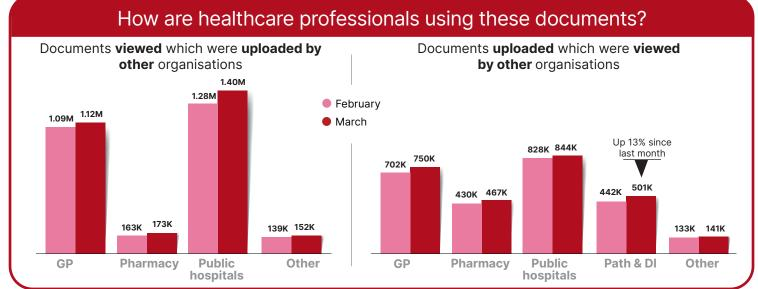
### HOW ARE **HEALTHCARE PROVIDERS** USING IT?











### Year on year increase Mar 21 - Mar 22

Public hospital viewing in the past 12 months is more than double the previous 12 months. Viewing of documents uploaded by other healthcare providers is now **1.4M**, up 9% since last month.

## HOW ARE **HEALTHCARE PROVIDERS** USING IT?

